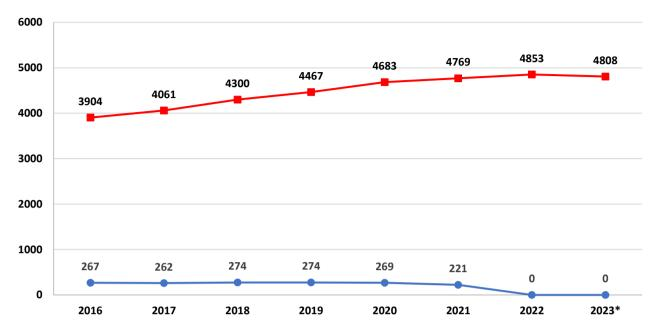
Road transport in Latvia

Information on freight and passenger transport by road in Latvia

1. Freight transport

Number of licensed freight transport operators



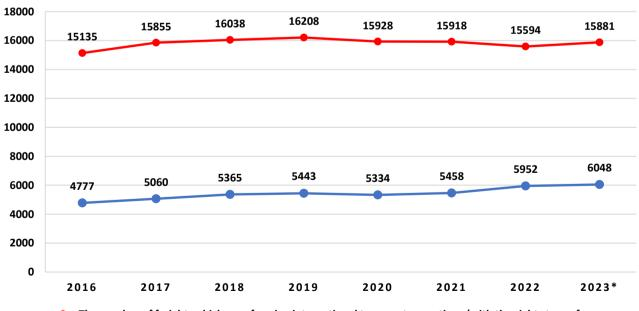
—— The number of international freight transport operators (with the rights to perform national freight transport operations)

--- The number of national freight transport operators

* data on 31.03.2023

source: Road Transport Administration

Number of licensed freight vehicles



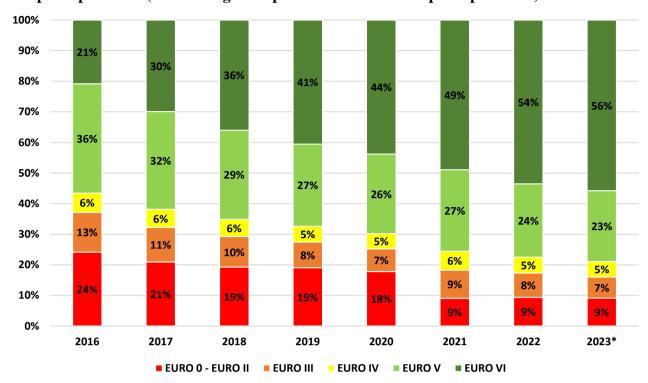
The number of freight vehicles preforming international transport operations (with the rights to perform national transport operations)

--- The number of freight vehicles performing national transport operations

* data on 31.03.2023

source: Road Transport Administration

Distribution of the fleet by emission standards involved in the international transport operations (with the rights to perform national transport operations)

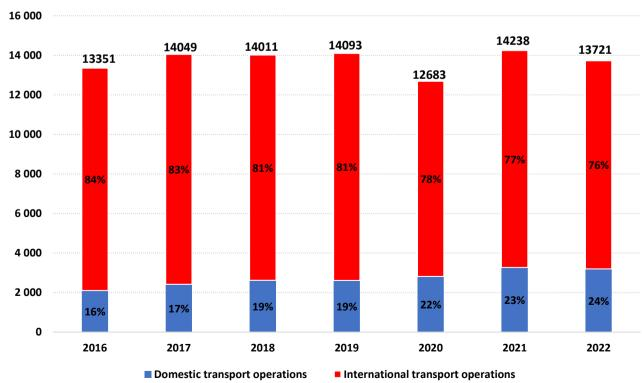


^{*} data on 27.04.2023

source: Road Transport Administration

Cargo turnover of Latvian hauliers performing commercial transport operations

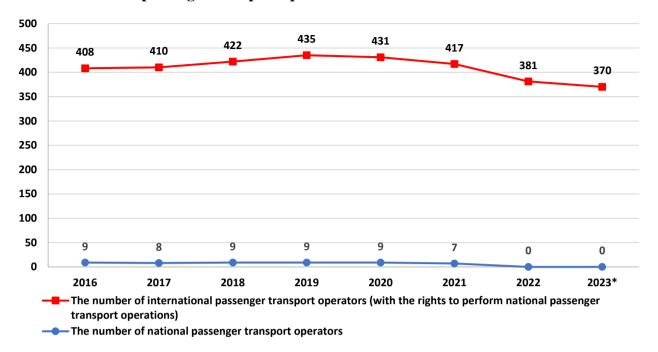
(mln tonne-kilometres)



source: Official statistics portal of Latvia

2. Passenger transport

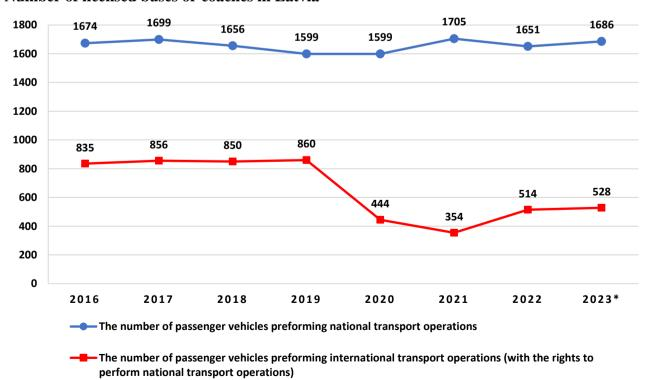
Number of licensed passenger transport operators



^{*} data on 31.03.2023

source: Road Transport Administration

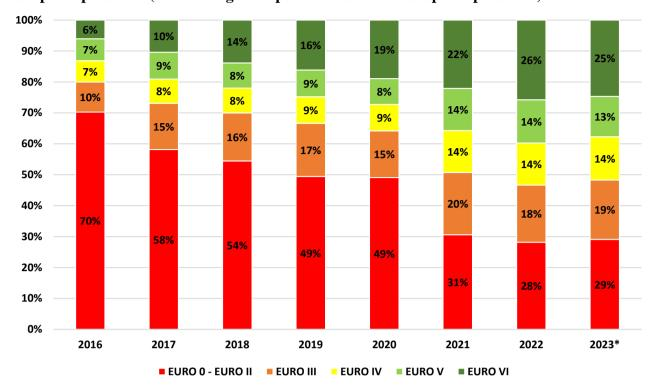
Number of licensed buses or coaches in Latvia



^{*} data on 31.03.2023

source: Road Transport Administration

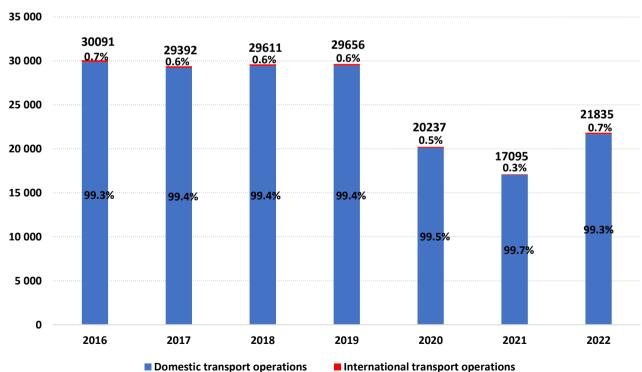
Distribution of the fleet by emission standards involved in the international transport operations (with the rights to perform national transport operations)



^{*} data on 27.04.2023

source: Road Transport Administration

Number of passenger trips taken by bus or coach (thousands)



source: Road Transport Administration